#### UNITED STATES SECURITIES AND EXCHANGE COMMISSION

Washington, D.C. 20549

#### FORM 8-K

#### CURRENT REPORT

Pursuant to Section 13 or 15(d) of the Securities Exchange Act of 1934

Date of Report (date of earliest event reported): June 13, 2017

**DULUTH HOLDINGS INC.**ume of registrant as specified in its

	(Exact n	ame of registrant as specified in i	ts charter)
	Wisconsin (State or other jurisdiction of incorporation)	001-37641 (Commission File Number)	39-1564801 (IRS Employer Identification No.)
	(Address	170 Countryside Drive Belleville, Wisconsin 53508 of principal executive offices, inc code)	cluding zip
	Registrant's telep	hone number, including area cod	e: (608) 424-1544
	he appropriate box below if the Forn nt under any of the following provisi	9	neously satisfy the filing obligation of the
	Written communications pursuant t	to Rule 425 under the Securities A	Act (17 CFR 230.425)
	Soliciting material pursuant to Rule	e 14a-12 under the Exchange Act	(17 CFR 240.14a-12)
	Pre-commencement communicatio 240.14d-2(b))	ns pursuant to Rule 14d-2(b) und	er the Exchange Act (17 CFR
	Pre-commencement communicatio 240.13e-4(c))	ns pursuant to Rule 13e-4(c) unde	er the Exchange Act (17 CFR
			y as defined in Rule 405 of the Securities nge Act of 1934 (§240.12b-2 of this chapter).
Emergi	ng growth company 🛮		
period f			elected not to use the extended transition provided pursuant to Section 13(a) of the

#### Item 7.01 Regulation FD Disclosure

On June 13, 2017, Duluth Holdings Inc. issued an Investor Presentation. A copy of the Investor Presentation is attached as Exhibit 99.1, and is incorporated by reference herein.

The information reported in this Form 8-K, including the exhibit, is not deemed "filed" for the purposes of Section 18 of the Securities Exchange Act of 1934, or otherwise subject to the liabilities of that section. Further, the information reported in this Form 8-K, including the exhibit, shall not be deemed to be incorporated by reference into the filings of the registrant under the Securities Act of 1933, except as shall be expressly set forth by specific reference in such filings.

#### **Item 9.01 Financial Statements and Exhibits**

# (d) Exhibits Exhibit No. Description 99.1 Investor Presentation dated June 13, 2017

#### **SIGNATURES**

Pursuant to the requirements of the Securities Exchange Act of 1934, the registrant has duly caused this report to be signed on its behalf by the undersigned hereunto duly authorized.

DULUTH HOLDINGS INC.

Dated: June 13, 2017 By: /s/ Mark M. DeOrio

Mark M. DeOrio Senior Vice President and Chief Financial Officer

#### EXHIBIT INDEX

Exhibit No.	Description					
99.1	Investor Presentation dated June 13, 2017					



### Disclaimer

#### Forward-Looking Statements

This presentation dated June 13, 2017 includes "forward-looking statements" within the meaning of the Private Securities Litigation Reform Act of 1995. All statements, other than statements of historical facts included in this presentation, including statements concerning Duluth Holdings Inc.'s (dba Duluth Trading Company) ("Duluth Trading" or the "Company") plans, objectives, goals, beliefs, business strategies, future events, business conditions, its results of operations, financial position and its business outlook, business trends and certain other information herein are forward-looking statements, including its ability to execute on its growth strategies. You can identify forward-looking statements by the use of words such as "may," "might," "will," "should," "expect," "plan," "anticipate," "could," "believe," "estimate," "project," "target," "predict," "intend," "future," "budget," "goals," "potential," "continue," "design," "objective," "would" and other similar expressions. The forward-looking statements are not historical facts, and are based upon Duluth Trading's current expectations, beliefs, estimates, and projections, and various assumptions, many of which, by their nature, are inherently uncertain and beyond Duluth Trading's control. Duluth Trading's expectations, beliefs and projections are expressed in good faith, and Duluth Trading believes there is a reasonable basis for them. However, there can be no assurance that management's expectations, beliefs, estimates, and projections will be achieved and actual results may vary materially from what is expressed in or indicated by the forward-looking statements. Forward-looking statements are subject to risks and uncertainties that could cause actual performance or results to differ materially from those expressed in the forward-looking statements, including, among others, the risks, uncertainties, and factors set forth under Part 1, Item 1A "Risk Factors" in Duluth Trading's Annual Report on Forward-looking statements speak only as of the date the s

#### Non-GAAP Measurements

Management believes that non-GAAP financial measures may be useful in certain instances to provide additional meaningful comparisons between current results and results in prior operating periods. Within this presentation, reference is made to adjusted earnings before interest, taxes, depreciation and amortization (EBITDA). See Appendix Table "Reconciliation to Adjusted EBITDA," for a reconciliation of net income to EBITDA and EBITDA to Adjusted EBITDA. Adjusted EBITDA is a metric used by management and frequently used by the financial community, which provides insight into an organization's operating trends and facilitates comparisons between peer companies, since interest, taxes, depreciation and amortization can differ greatly between organizations as a result of differing capital structures and tax strategies. Adjusted EBITDA excludes certain items that are unusual in nature or not comparable from period to period. The Company provides this information to investors to assist in comparisons of past, present and future operating results and to assist in highlighting the results of on-going operations. While the Company's management believes that non-GAAP measurements are useful supplemental information, such adjusted results are not intended to replace the Company's GAAP financial results and should be read in conjunction with those GAAP results.








# FIRE HOSE® WORK PANTS

**Introduction to Duluth Trading** 

# The Modern, Self-Reliant American Lifestyle

Men and women who are hands-on, value a job well done and are often outdoors for work and hobbies



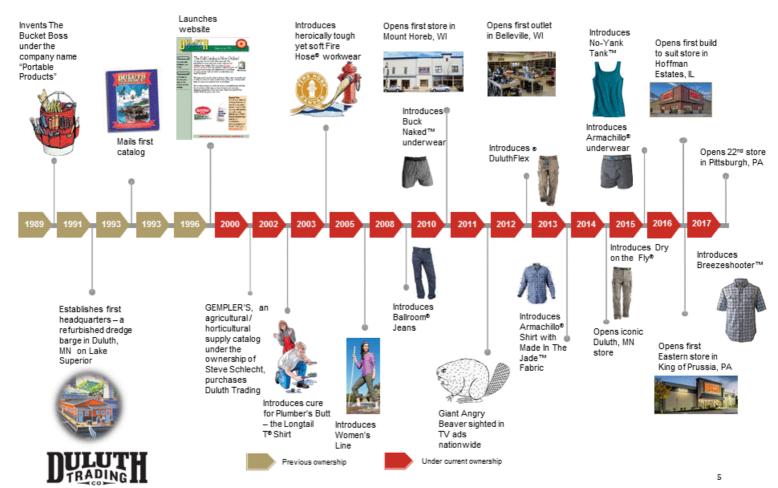




June 13, 2017

.

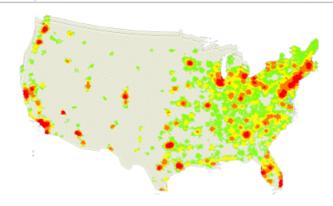
## **Duluth Trading Evolution**



June 13, 2017

### **Nationwide Customer Presence**

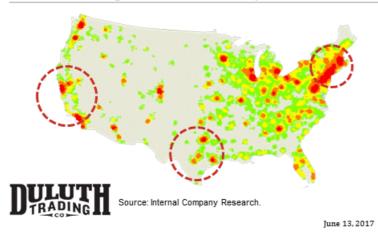
#### **U.S.** Population



Nationwide customer base aligned geographically with U.S. population

Unique ability to know where our customers are through our direct sales channel

#### Duluth Trading Direct Customers (FY 2016 Net Sales)



### **Top Three Markets**

#1 California

#2 Texas

#3 New York

### **Omnichannel Presence with Distribution Control**

Direct Segment 76% of 1Q 2017 Net Sales; 6% YoY Growth

#### e-Commerce (84%)



#### Catalog (16%)



# Retail Segment 24% of 1Q 2017 Net Sales; 140% YoY Growth



22 retail stores<sup>(1)</sup>



(1) As of June 13, 2017. Includes two outlet stores.

June 13, 2017

#### **Key Benefits**

- Self-reliant
- Present our brand in a consistent manner
- ✓ Implement controlled pricing strategy
- ✓ Own the relationship with our customers
- Capture the full margin of our products
- ✓ Reduce logistics complexities and costs 7

# First Brand Pillar: Solution-Based Design

### "There's Gotta Be A Better Way"









DULUTH


June 13, 2017

## Second Brand Pillar: Humorous and Distinctive Marketing

# FIGHTING WRINKLES IN AVERAGE SHIRTS



# Second Brand Pillar: Humorous and Distinctive Marketing





June 13, 2017

### Third Brand Pillar: Outstanding and Engaging Customer Experience

#### Omnichannel brand experience makes shopping fun and hassle-free







#### **Trading Tales**

"I've made it to the store! This place is awesome! The staff was very friendly and helpful. Their positive attitudes made the difference from a gadget shopping trip to a full fledged shopping experience."

~David L. Clarksburg, WV.



# **Growth Strategies**

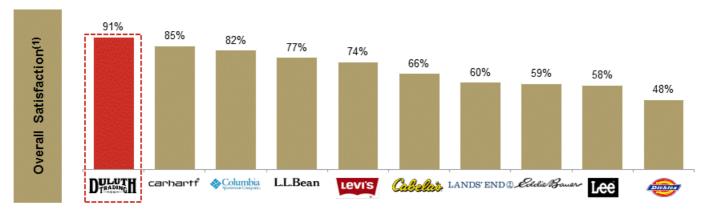
Build Brand
Awareness to
Continue
Customer
Acquisition

2 Accelerate Retail Expansion 3 Grow Women's Business 4
Broaden
Assortment in
Select Men's
Product
Categories



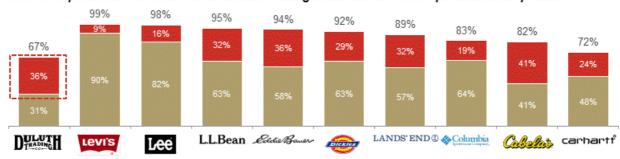


### **Highest Customer Satisfaction Presents Opportunity to Expand Brand Awareness**



**Brand Awareness** Aided

#### 36% of respondents were aware of the Duluth Trading brand but have never purchased our product



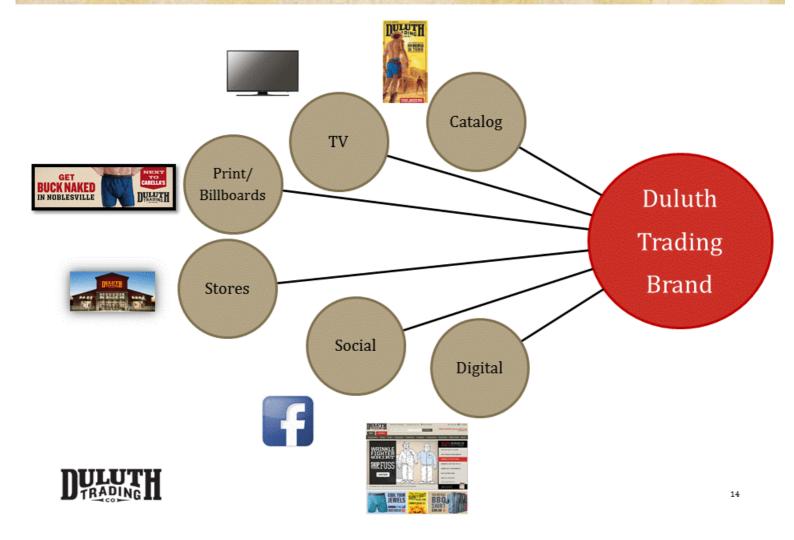
■ Purchased Aware but Never Purchased



Source: IRI Clothing / Apparel Survey and Duluth Internal Panel, July 2015.

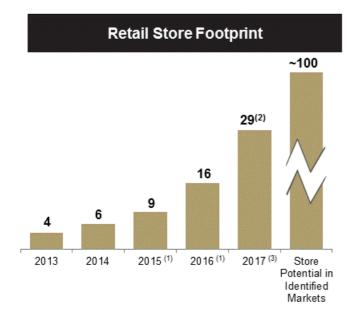
(1) As demonstrated by a score of 6 or 7 in response to the question "How satisfied are you with the overall performance of the following brands?" on a scale from 1-7, where 1=Not at all satisfied and 7=Extremely satisfied.

# The Omnichannel Experience Builds Brand Awareness and Drives Customer Acquisition



### **Accelerate Retail Expansion**

#### Significant white space opportunity to grow our U.S. retail presence



- Existing stores profitable in both metropolitan and rural locations across multiple markets
- Identified markets with ~100 locations that have attractive customer and population density metrics
- High concentration of existing Duluth Trading customers and potential customers that fit our brand demographics
- Utilize current customer data from direct segment to help identify new geographies and store locations

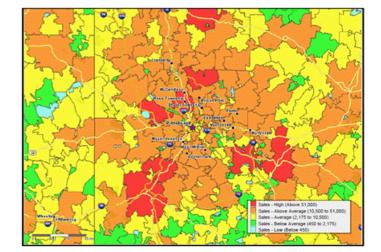


- (1) Includes two outlet stores.
- (2) Projected number of stores for 2017.
  - Includes three outlet stores.

### **Site Selection Overview**

#### Use customer data from direct sales channel to identify new geographies and locations

- Select specific site based on:
  - Current customer recommendations
  - Access to freeway
  - High visibility
  - Ample parking
- Opportunity across urban and rural markets, including the ability to open multiple stores in local areas within major MSAs
- Flexibility in store format and size based on market needs and site availability
- Direct channel and current store sales data informs future merchandising decisions





# Delivering a Consistent Duluth Retail Experience

- Expanded Manager-in-Training Program
- Introduced Area Manager role
- · Created Director of Store Operations role
- Scalable store opening process





## Flexible Store Strategy

#### Renovations



- Ankeny, IA
- Bloomington, MN
- Downers Grove, IL
- Fridley, MN
- King of Prussia, PA
- Manassas, VA
- Omaha, NE
- Macomb, MI
- Burlington, MA
- Warwick, RI



#### **Build to Suit**



- Hoffman Estates, IL
- Independence, MO
- Noblesville, IN
- West Chester, OH
- Pittsburgh, PA

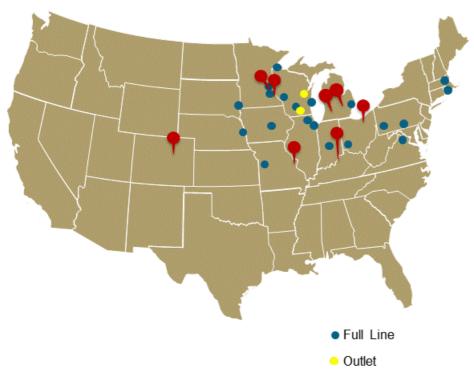
#### Iconic Restorations



- Duluth, MN
- LaCrosse, WI
- Mt. Horeb, WI
- Port Washington, WI
- Sioux Falls, SD

June 13, 2017

# **Announced Store Openings Balance of 2017**



- Red Wing, MN (outlet) (2Q FY17)
- St. Charles, MO (3Q FY17)
- Thornton, CO (3Q FY17)
- Avon, OH (3Q FY17)
- Louisville, KY (4Q FY17)
- Wixom, MI (4Q FY17)
- Grandville, MI (4Q FY17)

DULUTH

June 13, 2017

# 2017-2019 Retail Store Expansion Plan

# Retail store expansion plan reflects strategy to phase openings in geographic clusters







### **Grow Women's Business**

#### Expand offering to appeal to a wider range of women and lifestyle needs



(1) IRI Clothing / Apparel Survey, July 2015.

- 45% CAGR from CY2012-FY2016 to 21% of Net Sales
- Highly differentiated products in crowded space of women's apparel
- Women have lower awareness of our brand than men yet report high levels of satisfaction once they have tried our products<sup>(1)</sup>
- Continue to leverage all media channels and increase marketing spend as a percentage of total to drive awareness and customer acquisition
- Introduce innovative product that solve unmet needs No Yank Tank and Dry on the Fly for Women

22

June 13, 2017

### **Broaden Assortments in Select Men's Categories**

90% of Duluth men live the Modern, Self-Reliant American Lifestyle yet have indoor jobs





### Reaching deeper into his closet:

- Extend core products through color, fabric and size
- Increase penetration in spring and transitional product (rain, mid-weight jackets, etc.)
- Continue to introduce products that expand occasions for wear whether at work or at leisure

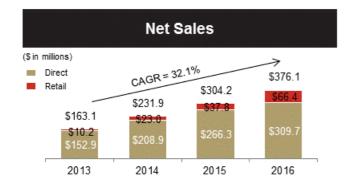
June 13, 2017

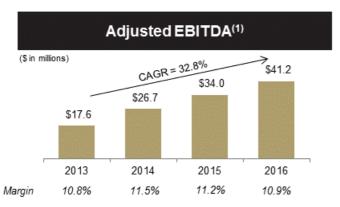


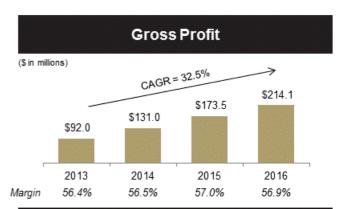
SUITS

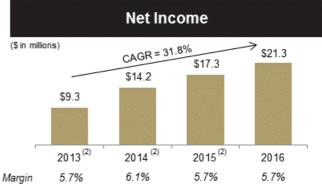
**Financial Review** 

### **Historical Annual Financials**







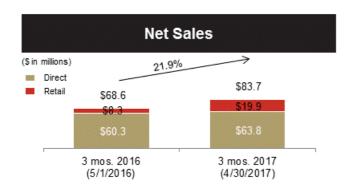




1) Adjusted to reflect the add-back of tax related payments from employee stock awards and stock compensation expense.

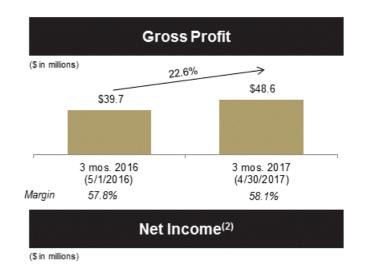
2) Pro Forma Net Income - adjusted for a 40% tax rate for comparability purposes. Excludes net income attributable to noncontrolling interest.

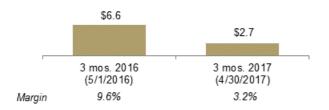
## Three Months Ended April 30, 2017

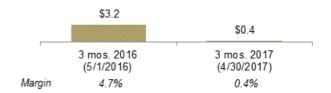




(\$ in millions)









(1) Adjusted to reflect the add-back of stock compensation expense.
(2) Excludes net income attributable to noncontrolling interest.

### **Model for New Stores**

- 10,000 to 12,000 selling square feet
- \$2.0 million to \$2.6 million in capital expenditures and starting inventory
- Average payback of less than two years
- Four-Wall EBITDA Margin in the mid-20s






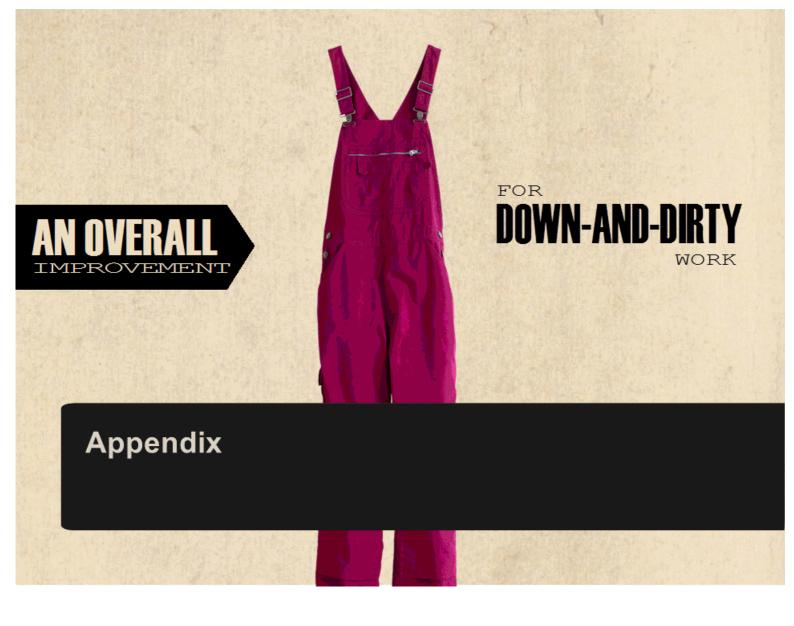


## **Investment Highlights**

- Large, Addressable Market Opportunity
- Differentiated, Everyday Lifestyle Brand with Attractive, Loyal Customer Base
- Omnichannel Presence with Complete Distribution Control
- Demonstrated Track Record of Growth and Profitability
- 5 Proven Strategy for Long-Term Growth







# Reconciliation to Adjusted EBITDA

(\$ in millions)	2013		2014		2015		2016		3 months May 1, 2016	s ended April 30, 2017	
Net Income	\$ 16.1	\$	24.1	\$	27.7	\$	21.5	\$	3.3	\$ 0.4	
(+) Depreciation & Amoritization	1.2		1.8		2.8		4.7		0.9	1.	
(+) Interest Expense, net	0.2		0.3		0.3		0.2		0.0	0.	
(+) Income Tax Expense					1.3		13.5		2.1	0.	
EBITDA	\$ 17.5	\$	26.3	\$	32.2	\$	39.9	\$	6.3	\$ 2.4	
Adjustments											
(+) Non-Cash Stock Based Compensation Expense	0.1		0.1		0.7		1.2		0.3	0.	
(+) Payment for a Portion of the Grantees' Tax Liabilitie	s										
Associated with a Grant of Restricted Stock Awards	-		0.3		1.1		-		-		
Total Adjustments	0.1		0.4		1.8		1.2		0.3	0.	
Adjusted EBITDA	\$ 17.6	\$	26.7	\$	34.0	\$	41.2	\$	6.6	\$ 2.7	



Note: 2013-2016 financials presented are Fiscal Year ended the Sunday nearest to January 31.

### Reconciliation to Pro Forma Net Income

(\$ in millions)	2	2013	2	2014	2	2015	
Income Attributable to Controlling Interest Before Provision for Income Taxes	\$	15.5	\$	23.6	\$	28.8	
(-) Provision for Income Taxes (1)		6.2		9.5		11.5	
Pro Forma Net Income	\$	9.3	\$	14.2	\$	17.3	

The pro forma net income information gives effect to the conversion of the Company to a "C" corporation on November 25, 2015. Prior to such conversion, the Company was an "S" corporation and generally not subject to income taxes. The pro forma net income, therefore, includes an adjustment for income tax expense on the income attributable to controlling interest as if the Company had been a "C" corporation as of February 4, 2013 at an assumed combined federal, state and local effective tax rate of 40%, which approximates the calculated statutory rate for each period. No pro forma income tax expense was calculated on the income attributable to noncontrolling interest because this entity did not convert to a "C" corporation. The pro forma basic and diluted net income per share Class A and Class B common stock is computed using the pro forma net income, as discussed above.



Note: 2013-2015 financials presented are Fiscal Year ended the Sunday nearest to January 31.