UNITED STATES SECURITIES AND EXCHANGE COMMISSION

Washington, D.C. 20549

FORM 8-K

CURRENT REPORT

Pursuant to Section 13 or 15(d) of the Securities Exchange Act of 1934

Date of Report (date of earliest event reported): June 5, 2020

DULUTH HOLDINGS INC.

(Exact name of registrant as specified in its charter)

Wisconsin001-3764139-1564801(State or other jurisdiction of incorporation)(Commission File Number)(IRS Employer Identification No.)

201 East Front Street

Mount Horeb, Wisconsin 53572

(Address of principal executive offices, including zip code)

Registrant's telephone number, including area code: (608) 424-1544

Check the appropriate box below if the Form 8-K filing is intended to simultaneously satisfy the filing obligation of the registrant under any of the following provisions:

[]	Written communications pursuant to Rule 425 under the Securities Act (17 CFR 230.425)
[]	Soliciting material pursuant to Rule 14a-12 under the Exchange Act (17 CFR 240.14a-12)
[]	Pre-commencement communications pursuant to Rule 14d-2(b) under the Exchange Act (17 CFR 240.14d-2(b))
[]	Pre-commencement communications pursuant to Rule 13e-4(c) under the Exchange Act (17 CFR 240.13e-4(c))

Securities registered pursuant to Section 12(b) of the Act:

Title of each class	Trading Symbol(s)	Name of each exchange on which registered	
Class B Common Stock, No Par Value	DLTH	NASDAQ Global Select Market	

Indicate by check mark whether the registrant is an emerging growth company as defined in Rule 405 of the Securities Act of 1933 (§230.405 of this chapter) or Rule 12b-2 of the Securities Exchange Act of 1934 (§240.12b-2 of this chapter).

Emerging growth company \boxtimes

If an emerging growth company, indicate by check mark if the registrant has elected not to use the extended transition period for complying with any new or revised financial accounting standards provided pursuant to Section 13(a) of the Exchange Act.

Item 7.01 Regulation FD Disclosure

On June 5, 2020, Duluth Holdings Inc. issued an Investor Presentation. A copy of the Investor Presentation is attached as Exhibit 99.1, and is incorporated by reference herein.

The information reported in this Form 8-K, including the exhibit, is not deemed "filed" for the purposes of Section 18 of the Securities Exchange Act of 1934, or otherwise subject to the liabilities of that section. Further, the information reported in this Form 8-K, including the exhibit, shall not be deemed to be incorporated by reference into the filings of the registrant under the Securities Act of 1933, except as shall be expressly set forth by specific reference in such filings.

Item 9.01 Financial Statements and Exhibits

(d) Exhibits

Exhibit No. Description

99.1 Investor Presentation dated June 5, 2020

SIGNATURES

Pursuant to the requirements of the Securities Exchange Act of 1934, the registrant has duly caused this report to be signed on its behalf by the undersigned hereunto duly authorized.

DULUTH HOLDINGS INC.

Dated: June 5, 2020 By: <u>David Loretta</u>

David Loretta Senior Vice President and Chief Financial Officer



Disclaimer


Forward-Looking Statements

This presentation dated June 5, 2020 includes "forward-looking statements" within the meaning of the Private Securities Litigation Reform Act of 1995. All statements, other than statements of historical facts included in this presentation, including statements concerning Duluth Holdings Inc.'s (dba Duluth Trading Company) ("Duluth Trading" or the "Company") plans, objectives, goals, beliefs, business strategies, future events, business conditions, its results of operations, financial position and its business outlook, business trends and certain other information herein are forward-looking statements, including its ability to execute on its growth strategies. You can identify forward-looking statements by the use of words such as "may," "might," "will," "should," "expect," "plan," "anticipate," "could," "believe," "estimate," "project," "target," "predict," "intend," "future," "budget," "goals," "potential," "continue," "design," "objective," "would" and other similar expressions. The forward-looking statements are not historical facts, and are based upon Duluth Trading's current expectations, beliefs, estimates, and projections, and various assumptions, many of which, by their nature, are inherently uncertain and beyond Duluth Trading's control. Duluth Trading's expectations, beliefs and projections are expressed in good faith, and Duluth Trading believes there is a reasonable basis for them. However, there can be no assurance that management's expectations, beliefs, estimates, and projections will be achieved and actual results may vary materially from what is expressed in or indicated by the forward-looking statements. Forward-looking statements are subject to risks and uncertainties that could cause actual performance or results to differ materially from those expressed in the forward-looking statements, including, among others, the risks, uncertainties, and factors set forth under Part 1, Item 1A "Risk Factors" in Duluth Trading's Annual Report on Form 10-K filed with the SEC on March 20, 2020, and other f

Non-GAAP Measurements

Management believes that non-GAAP financial measures may be useful in certain instances to provide additional meaningful comparisons between current results and results in prior operating periods. Within this presentation, reference is made to adjusted earnings before interest, taxes, depreciation and amortization (EBITDA). See Appendix Table "Reconciliation to Adjusted EBITDA," for a reconciliation of net income to EBITDA and EBITDA to Adjusted EBITDA. Adjusted EBITDA is a metric used by management and frequently used by the financial community, which provides insight into an organization's operating trends and facilitates comparisons between peer companies, since interest, taxes, depreciation and amortization can differ greatly between organizations as a result of differing capital structures and tax strategies. Adjusted EBITDA excludes certain items, such as stock-based compensation. The Company provides this information to investors to assist in comparisons of past, present and future operating results and to assist in highlighting the results of on-going operations. While the Company's management believes that non-GAAP measurements are useful supplemental information, such adjusted results are not intended to replace the Company's GAAP financial results and should be read in conjunction with those GAAP results.





Introduction to Duluth Trading Co.

Duluth Trading Co. at a Glance

- Workwear Heritage is the Foundation of our Authentic, Everyday Lifestyle Brand
- Long History of Product Innovation and Solution-Based Design
- Humorous and Distinctive Marketing
- Outstanding and Engaging Customer Experience
- Nationwide Omnichannel Presence with Controlled Distribution















Investment Highlights

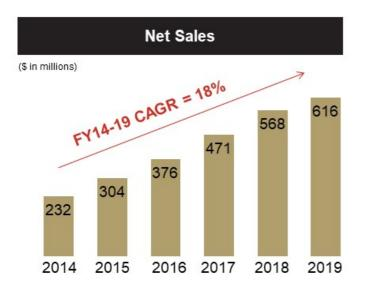
- Growing lifestyle brand with well-established direct business
- Multiple revenue growth opportunities
 - Build brand awareness to expand customer base
 - Expand retail presence with attractive unit economics
 - Grow women's business
 - Broaden men's assortment
- Strategic investments support long-term EBITDA margin expansion
- Strong balance sheet
- Seasoned and passionate management team with meaningful equity stake

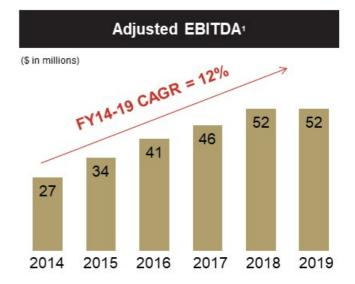


Tune 5.2020

Net Sales and Adjusted EBITDA


- Strong track record of 18% Net Sales and Adjusted EBITDA growth
- Strategic investments support long-term objectives







1 Adjusted to reflect the add-back of stock compensation expense.



Growth Strategy

Growth Strategies

Build Brand Awareness

Expand Retail Presence

2

Grow Women's Business

3

Broaden Assortment in Select Men's Product Categories

4





Build Brand Awareness

Digital Advertising

- Paid-for search and banner ads
- > Social media (organic and sponsored)
- Targeted emails

TV Advertising

- > Strategically placed national ads
- Memorable, humorous ads

Catalog

- Captivating storytelling
- Product layouts

Local marketing

- Radio and cinema
- In-store events













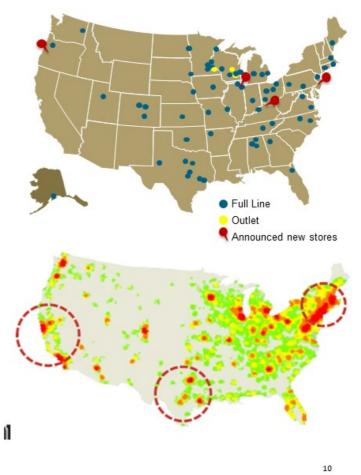




Expand Retail Presence

- Identified markets with ~100 potential store locations
 - Utilize direct segment data to determine markets with existing customer base
 - Focus on regions with demographic that aligns with target customer
 - Geographic diversity indicates significant white space opportunity
- Highly attractive unit economics
 - \$450 net sales per selling square feet in Year 1
 - Average 4-wall margin in mid-20's percent
 - Average payback < 2 years</p>
- Top 3 Markets: New York, California, Texas

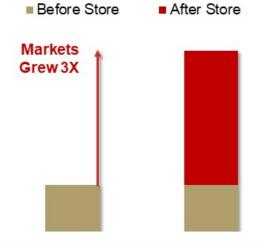





Stores Triple the Size of Markets and Revive Direct Growth Over Time

Total Sales in a store market grow up to 3X with the presence of retail

Average Increase in Total Sales in New Store Markets (2013 – 2019) (1)



 Represents combined retail and direct sales in the store market. Excludes shipping revenues. Direct sales growth accelerates in store markets 18 to 24 months after opening, as evidenced by the higher growth rates in older store markets



(2) Excludes shipping revenues

11

Retail Stores Attract New, More Valuable Customers

Retail customers more likely to shop across channels, categories, and spend more





June 5, 2020

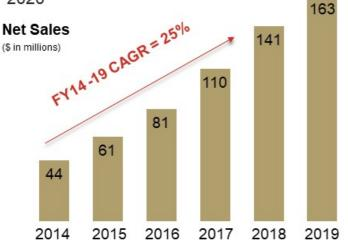


Note: Data based on internal 12-month active buyer file.

Grow Women's Business

- Net sales increased 17% in 2019
- Continued customer acquisition through marketing investments and retail presence
- Expand product offering to address more of her lifestyle

 Plus sizes grew to 10% of women's sales in Q1 2020







June 5, 2020


Broaden Assortments in Select Men's Categories

June 5, 2020

- Net sales increased 8% in 2019
- Extend core products through color, fabric and size
- Increase penetration in spring and transitional product (rain, midweight jackets, etc.)
- Continue to introduce products that expand occasions for wear
- Expansion of closet share in subbrands
 - Duluth-Built Business Wear
 - Alaskan Hardgear brand

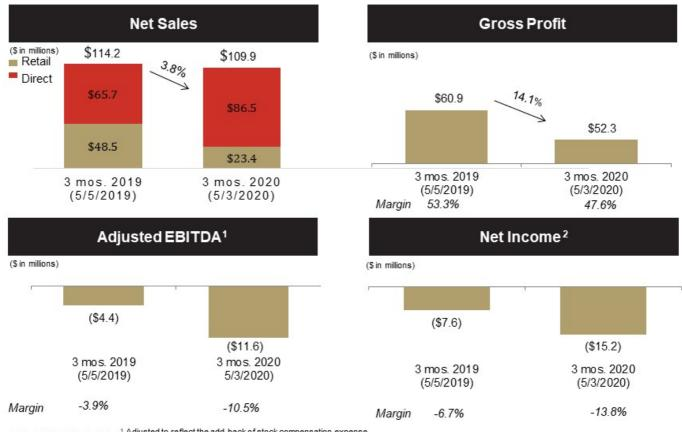






Financial Review

Three Months Ended May 3, 2020

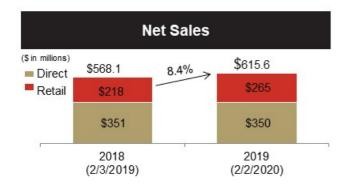


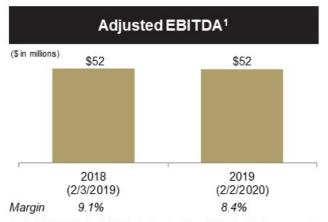
² Excludes net income attributable to noncontrolling interest.

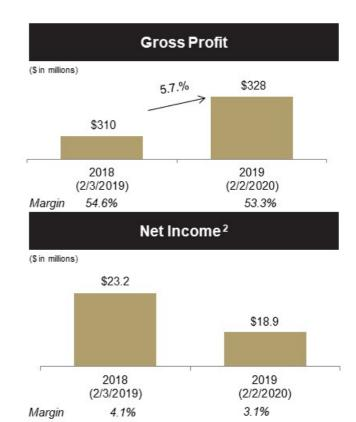
June 5, 2020

¹ Adjusted to reflect the add-back of stock compensation expense.

Year Ended February 2, 2020







TRADING H

Adjusted to reflect the add-back of stock compensation expense.
Excludes net income attributable to noncontrolling interest.

June 5, 2020

Strong Balance Sheet and Liquidity(1)

(\$ in millions)		As of May 3, 2020	
Cash	\$	8.9	
Debt:			
Line of Credit		35.0	
Term Loan		49.8	
Total Debt		84.8	
Total Shareholders' Equity		160.9	
Total Capitalization	\$	245.7	
Debt to Capital ratio		34.5%	

Commentary

- \$8.9 million of cash with \$84.8 million of debt outstanding1
- \$150.5 million credit facility (\$80 million line of credit and \$70.5 million of term loan capacity2)



¹ Balances do not include TRI Holding, LLC, a variable interest entity that is consolidated for reporting purposes. ² On April 30, 2020, the Credit Agreement was amended to include an incremental DDTL of \$20.5 million that is available to draw upon before March 31, 2021, and matures on April 29, 2021.



Appendix

Reconciliation to Adjusted EBITDA

		3 Months Ended			
(\$ in millions)		May 3, 2020		May 5, 2019	
(+) Depreciation and amortization	(a) Ja Ja	6.7		4.4	
(+) Interest expense		1.4		0.8	
(+) Amortization of build-to-suit leases captital contribution		0.2		0.2	
(-/+) Income tax benefit (expense)	11 12 12	5.1		2.7	
EBITDA	\$	(12.0)	\$	(4.9)	
(+) Stock based compensation		0.5		0.5	
Adjusted EBITDA		(11.6)	\$	(4.4)	



Announced Store Openings

<u>Location</u>	<u>Timing</u>	Gross Sq Ft
Friendswood, TX	Opened March 7, 2019	16,026
Katy, TX	Opened March 8, 2019	16,000
Wichita, KS	Opened March 21, 2019	15,385
Spokane Valley, WA	Opened April 11, 2019	15,656
Jacksonville, FL	Opened May 2, 2019	14,557
Rogers, AR	Opened May 16, 2019	15,656
Danbury, CT	Opened May 23, 2019	9,792
Madison. AL	Opened June 6, 2019	15,656
Kennesaw, GA	Opened June 28, 2019	20,041
Round Rock, TX	Opened September 5, 2019	15,536
Hoover, AL	Opened September 26, 2019	15,656
Sandy, UT	Opened November 1, 2019	15,602
Bloomington, MN	Opened November 7, 2019	1,663
Franklin, TN	Opened November 14, 2019	11,940
Knoxville, TN	Opened November 15, 2019	15,385
Henrico, VA	Opened March 5, 2020	16,828
Springfield, OR	Q3 Fiscal 2020	20,388
Orland Park, IL	Q3 Fiscal 2020	10,000
Florence, KY	Q3 Fiscal 2020	11,441
Cherry Hill, NJ	Fiscal 2021	11,441

